

About the data used in this report







Bell County Housing Report

June 2022

1

Median price

\$285,000

17.5[%]

Compared to June 2021

Price Distribution





Active listings

104.6

624 in June 2022



677 in June 2022



Days on market

Days on market 19
Days to close 36

Total 55

2 days less than June 2021



Months of inventory

1.0

Compared to 0.5 in June 2021

About the data used in this report







Temple **Housing Report**

June 2022



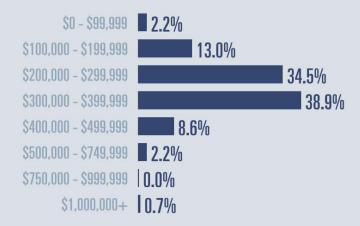
Median price

\$299,000

† 24.6[%]

Compared to June 2021

Price Distribution

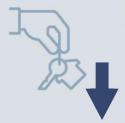




Active listings

143.6

151 in June 2022



Closed sales

11.8

150 in June 2022



Days on market

Days on market 16
Days to close 29

Total 45

10 days less than June 2021



Months of inventory

1.1

Compared to 0.5 in June 2021

About the data used in this report







Belton Housing Report

June 2022



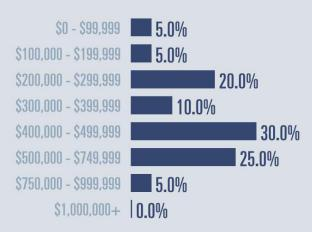
Median price

\$416,500

+47.4[%]

Compared to June 2021

Price Distribution





Active listings

76.5%

30 in June 2022





Days on market

Days on market 12
Days to close 48

Total 60

8 days more than June 2021



Months of inventory

20 in June 2022

1.3

Compared to 0.8 in June 2021

About the data used in this report







Salado Housing Report

June 2022



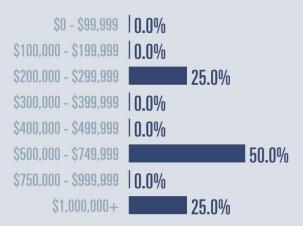
Median price

\$615,000

†26.8[%]

Compared to June 2021

Price Distribution





6 in June 2022



4 in June 2022



Days on market

Days on market 30
Days to close 38

Total 68

35 days less than June 2021



Months of inventory

1.6

Compared to 0.2 in June 2021

About the data used in this report







Killeen **Housing Report**

June 2022



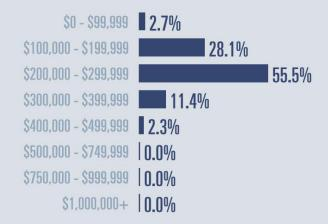
Median price

\$232,000

1 19[%]

Compared to June 2021

Price Distribution





188 in June 2022



281 in June 2022



Days on market

Days on market 16
Days to close 32

Total 48

2 days less than June 2021



Months of inventory

0.7

Compared to 0.5 in June 2021

About the data used in this report







Cameron Housing Report

June 2022



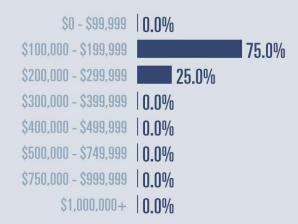
Median price

\$158,000

+9.7%

Compared to June 2021

Price Distribution





Flat

Active listings

1 %

3 in June 2022



4 in June 2022



Days on market

Days on market 8
Days to close 38

Total 46

16 days more than June 2021



Months of inventory

0.9

Compared to 1.2 in June 2021

About the data used in this report







Milam County Housing Report

June 2022



Median price

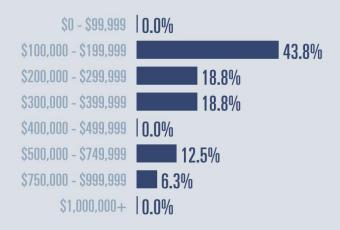
\$230,000

1

8

Compared to June 2021

Price Distribution





45 in June 2022





Days on market

Days on market 17
Days to close 38

Total 55

58 days less than June 2021



Months of inventory

16 in June 2022

2.7

Compared to 1.5 in June 2021

About the data used in this report





